

R055S



BASE CABINET DIMENSIONS

54" W x 21.5" D x 34.5" H

FEATURES

- Solid wood frame & plywood panels
- Dovetail drawers and joints
- Soft closing doors & drawers

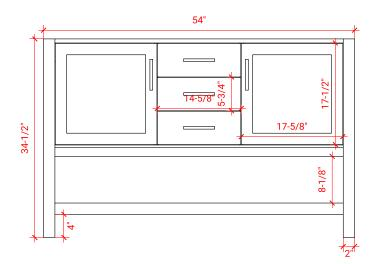
HARDWARE FINISHES



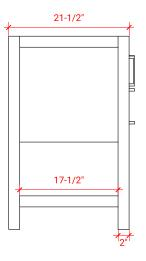
AVAILABLE COLORS



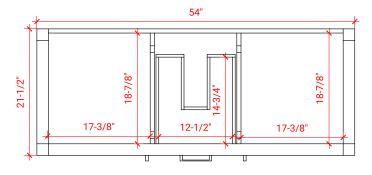
FRONT VIEW

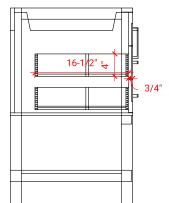


SIDE VIEW



PLAN VIEW









OVERALL DIMENSIONS

55" W x 22" D x 0.75" H

COUNTERTOP OPTIONS



Carrara Marble CW2-055S-OVL-CT

FEATURES

- Solid countertop with mitered edges & seams
- Undermount white oval sink
- Pre-drilled for 8" widespread faucet

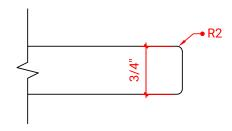
INCLUDED

- Countertop
- Matching Backsplash
- Sink

COUNTERTOP PLAN VIEW

19-3/8" 19-3/8" 10-1/4" 27-1/2"

EDGE SIDE VIEW



THREE DIMENSIONAL COUNTERTOP VIEW

