

S072D



BASE CABINET DIMENSIONS

72" W x 21.5" D x 34.5" H

FEATURES

- Solid wood frame & plywood panels
- Dovetail drawers and joints
- Soft closing doors & drawers

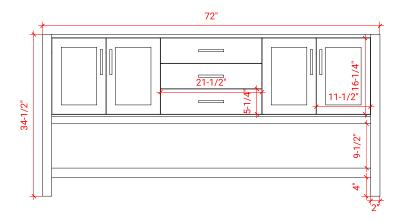
HARDWARE FINISHES



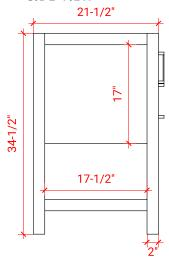
AVAILABLE COLORS



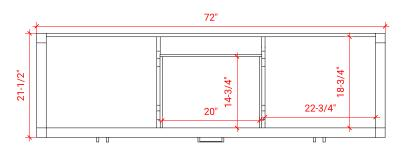
FRONT VIEW

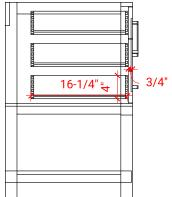


SIDE VIEW



PLAN VIEW







73" DOUBLE RECTANGLE SINK THIN COUNTERTOP



OVERALL DIMENSIONS

73" W x 22" D x 0.75" H

COUNTERTOP OPTIONS



Carrara Marble CW2-073D-REC-CT

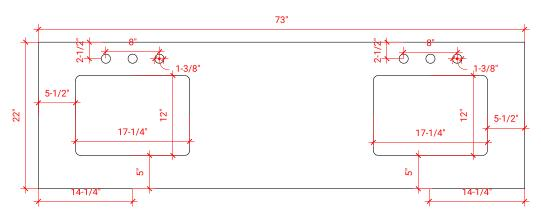
FEATURES

- Solid countertop with mitered edges & seams
- Undermount white rectangular sink
- Pre-drilled for 8" widespread faucet

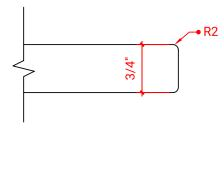
INCLUDED

- Countertop
- Matching Backsplash
- Sink

COUNTERTOP PLAN VIEW



EDGE SIDE VIEW



THREE DIMENSIONAL COUNTERTOP VIEW

